

clarity³ NetSensors

NS 100/200 Series Digital Room Sensors

DESCRIPTION

Taco100/200 series NetSensors are wall-mounted digital space temperature sensors designed for use with Taco Clarity³ series controllers. Key features include the following:

- Up to four sensors in a single package minimizes labor, wiring, and wall space, while optional humidity, motion, and CO₂ sensors allow expanded energy-efficient control of humidity, temperature setback, lighting, and ventilation.
- A user-friendly three-button integrated operator interface provides system viewing and adjusting for occupants.
- The upper (default) LCD display shows room temperature and setpoints. A lower (default) display shows local time and can be enabled to show (dependent on sensors and controller configuration) % relative humidity, CO₂ ppm, and outside air temperature (°F or °C) in rotation. Both displays can be configured to show any controller default or calculated analog or binary values (such as airflow or energy consumption), and multiple values can show in rotation.
- It allows up to two separate passwords for adjusting setpoints and configuring/commissioning/balancing.
- Up to 32 additional command points can be configured for user control and monitoring of a connected system (e.g., lighting, fan, or AHU control) from the display
- It connects to a controller via a modular jack connection using standard Ethernet patch cables.
- It installs permanently as a room sensor or temporarily as a service tool; as a service tool, it commissions controllers without software, configures communication and application settings, and balances VAV air flow.
- An HPO-9001 NetSensor® distribution module allows up to eight 100/200 series NetSensors to be linked to one controller or allows one STE-6010/6014/6017 analog temperature sensor to be connected with up to seven NetSensors.



 $C \in$

FC



APPLICATIONS

Temperature sensing to Clarity³ series controllers for such applications as RTUs, HPUs, FCUs, AHUs, VAV terminal units, and unit ventilators.

Optional humidity sensing is for **dehumidification and/or humidification** sequences.

Optional motion sensing **enhances occupancy-based control** for lighting control, temperature setback, or self-learning schedules.

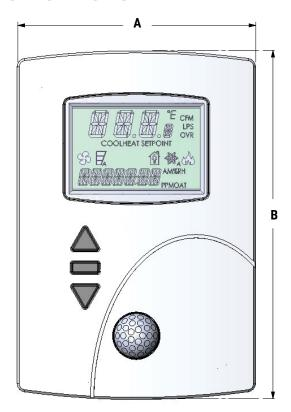
Optional CO₂ sensing enables **demand-control ventilation** (DCV) for optimizing ventilation and energy efficiency.

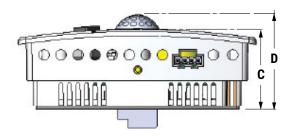
MODELS

APPLICATIONS: TEMPERATURE CONTROL PLUS		INTEGRATED SENSORS*			
		Humidity	Motion	CO ₂	MODEL**
Temperature control only					CLAR-NS-101
Humidity control for dehumidification/humidification		/			CLAR-NS-2 01
Enhanced occupancy-based control (lighting/setback/self-learning)			/		CLAR-NS-102
Humidity and occupancy control		/	/		CLAR-NS-202
DCV (Demand-Control Ventilation)				/	CLAR-NS-111
Humidity and ventilation control		/		/	CLAR-NS-211
Occupancy and ventilation control			/	/	CLAR-NS-112
Humidity, occupancy, and ventilation control		/	/	/	CLAR-NS-212
*All units have a temperature sensor (standard). See above for additional sensor options.					

Document #601-005 Effective Date: February 1, 2018

SPECIFICATIONS





DIMENSIONS				
A	3.500 inches	89 mm		
В	5.124 inches	130 mm		
С	1.125 inches	29 mm		
D	1.336 inches	34 mm		

Sensors

Temperature Sensor (without humidity sensor)

Sensor type Thermistor, 10K Type II

Accuracy $\pm 0.36^{\circ} \text{ F } (\pm 0.2^{\circ} \text{ C})$

Resistance 10,000 ohms at 77° F (25° C) Operating range 48 to 96° F (8.8 to 35.5° C)

Temperature Sensor (with humidity sensor)

Sensor type CMOS

Accuracy ±0.9° F (±0.5° C) offset from

40 to 104° F (4.4 to 40° C)

Operating range 36 to 120° F (2.2 to 48.8° C)

Humidity Sensor (optional)

Sensor type CMOS

Range 0 to 100% RH

Accuracy @ 25°C ±2% RH (10 to 90% RH)

Response time Less than or equal to 4 seconds

CO, Sensor (optional)

Detector type Non Dispersive Infrared (NDIR), with

solid-state source and detector

Sample method Diffusion

Rated life 15 years minimum

Operating limits 34° to 122° F (1.1 to 50° C)

Shipping limits -22° to 140° F $(-30^{\circ}$ C to 60° C)

CO₂ range 0 to 2000 ppm, 0-1%

Accuracy ±50 ppm, ±3% of reading*

Non-linearity < 1% of full scale

Calibration Automatic calibration built-in*

Pressure dependence 0.13% of reading per mm Hg

Oper. pressure range 950 to 1050 bar

Warm-up time 10 seconds

*NOTE: The CO₂ sensor uses a self-calibration technique designed to be used in applications where CO₂ concentrations will periodically drop to outside ambient conditions (approximately 400 ppm), typically during unoccupied periods. The sensor will typically reach its operational accuracy after 25 hours of continuous operation if it was exposed to ambient reference levels of air at 400 ±10 ppm CO₂. The sensor will maintain accuracy specifications if it is exposed to

Motion Sensor (optional)

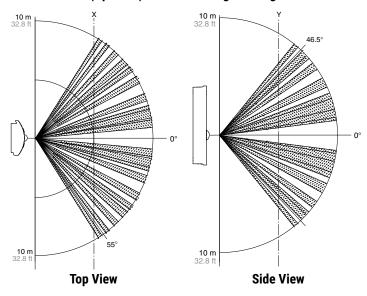
Detector type Passive infrared

Range and Coverage 33 feet (10 meters)—see (Optional)

the reference value at least four times in 21 days.

Motion Sensing Coverage on page 3

(Optional) Motion Sensing Coverage



Installation

Connections

Connector type Eight-wire RJ-45 modular jack
Cable type Standard T568B (Category 5 or bet-

ter) Ethernet patch cable up to 150 feet (45 meters)

Power Supplied by connected controller

Display

Type Multifunctional LCD with backlight Size 1.88 x 1.25 inches (48 x 32 mm)

Icons Language-independent symbols for

mode and operating status

Features Four-character upper display (with units of °F, °C, CFM, LPS, OVR, COOL,

HEAT, and SETPOINT) for room temperature and setpoints (see the drawing under **Specifications on**

page 2)

Icons showing fan, speed, occupancy, heating, cooling, and auto

Seven-character lower display (with units of AM, PM, PPM, %, RH, and OAT) for local time and optional analog or binary values **Enclosure and Mounting**

Weight 2.8 ounces (80 grams)

Case material Flame-retardant plastic

Mounting Surface mount directly to any flat

surface or to a 2 x 4 inch or 4 x 4 inch electrical box (mounting on a 4 x 4 box or a horizontal 2 x 4 box requires an HMO-10000/10000W mounting

backplate)

Environmental Limits

Operating 34° to 125° F (1.1 to 51.6° C)* Shipping -40° to 140° F (-40° C to 60° C)*

Humidity 0 to 95% relative humidity

non-condensing

*NOTE: For models with the optional CO₂ sensor, see the reduced range in the operating and shipping limits in CO₂ Sensor (optional) on page 2.

Warranty, Protocol, and Approvals

Warranty

Taco Limited Warranty 5 years (from mfg. date code)

Controller Protocol Compatibility

BACnet Clarity Controllers

Regulatory Approvals

UL UL 916 Energy Management Equip-

ment listed

CE CE compliant

RoHS 2 RoHS 2 compliant (pending)

FCC Class A, Part 15, Subpart B and

complies with Canadian ICES-003

Class A*

*This device complies with part 15 of the FCC Rules. Operation is subject to the following two conditions: (1) This device may not cause harmful interference, and (2) this device must accept any interference received, including interference that may cause undesired operation.

HPO-9001 DISTRIBUTION MODULE

The (future release) HPO-9001 NetSensor distribution module allows up to eight STE-9000 series NetSensors to be linked to one Clarity³ series controller.

The module provides power (from a connected 24 VAC transformer) and addressing (according to the connected port) for each NetSensor. It also allows one STE-6010/6014/6017 analog temperature sensor to be connected to a controller along with up to seven NetSensors.

The module may be connected to a controller with an Ethernet patch cable up to 150 feet (45 meters) long. Cables from the module to any NetSensors may also be up to 150 feet (45 meters) long.

The module board is mounted via supplied Snap Track.



Installation

Connections

Connector type Eight-wire RJ-45 modular jacks

Cable type Standard (Category 5 or better) Ethernet patch cable up to 150 feet (45 meters)

Power

Supply voltage 24 VAC (-15%, +20%), 50/60 Hz, Class 2 only; non-supervised (all circuits, including supply voltage, are

power limited circuits)

Wire size 12–24 AWG, copper, in removable

screw terminal block

Enclosure and Mounting

Mounting Provided with 3.25 x 4 inch (83 x 102

mm) Snap Track

Environmental Limits

Operating 32 to 120° F (0 to 49° C)
Shipping -40 to 160° F (-40 to 71° C)
Humidity 0 to 95% relative humidity

(non-condensing)

Warranty, Protocol, and Approvals

Warranty

Taco Limited Warranty 5 years (from mfg. date code)

Controller Compatibility

BACnet Clarity³ series

Regulatory

UL 916 Energy Management Equip-

ment (pending)

CE CE compliant (pending)

RoHS 2 RoHS 2 compliant (pending)

FCC Class B, Part 15, Subpart B and

complies with Canadian ICES-003

Class B (pending)*

*This device complies with part 15 of the FCC Rules. Operation is subject to the following two conditions: (1) This device may not cause harmful interference, and (2) this device must accept any interference received, including interference that may cause undesired operation.

SUPPORT

Additional resources for installation, configuration, application, operation, programming, upgrading, and much more are available on the web at www.tacocomfort.com.